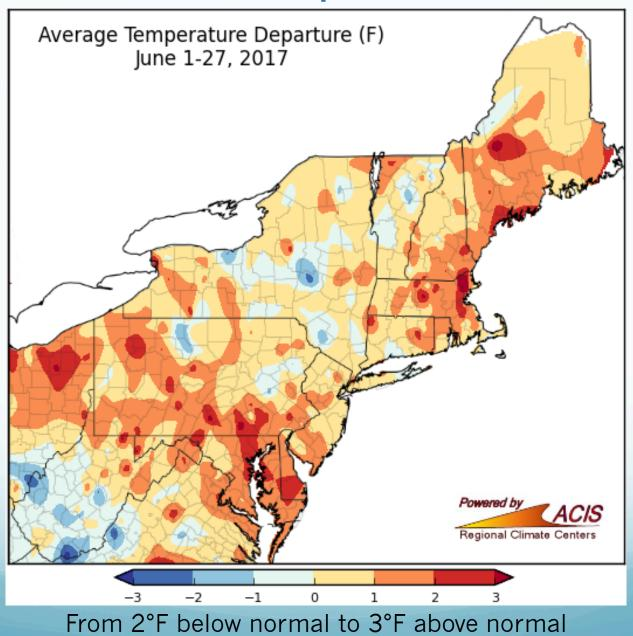
June Conditions

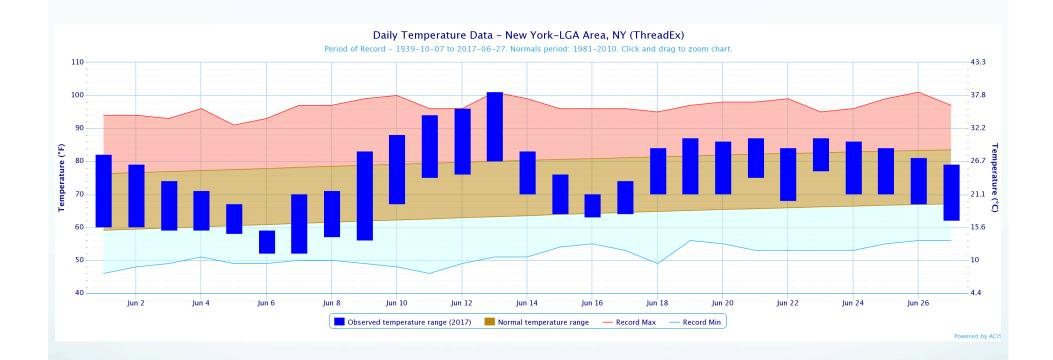
By: Samantha Borisoff, Climatologist



June Temperatures

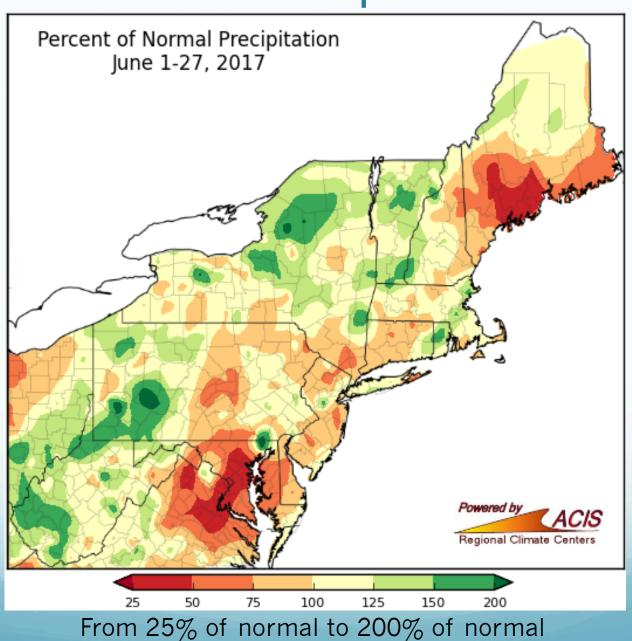


June Temperatures

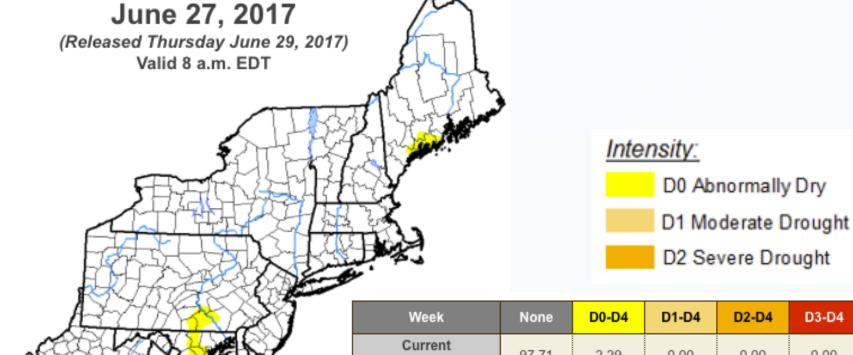


Swinging between cooler-than-normal and warmer-than-normal a few times

June Precipitation

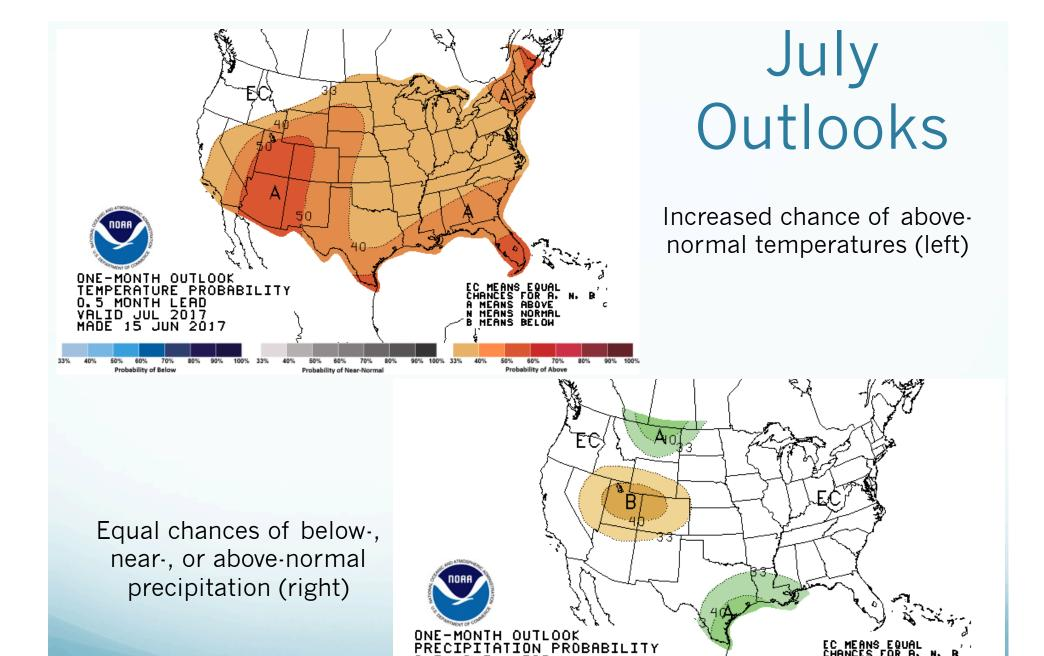


Drought Monitor



Some abnormally dry areas

Week	None	D0-D4	D1-D4	D2-D4	D3-D4	D4
Current <u>2017-06-27</u>	97.71	2.29	0.00	0.00	0.00	0.00
Last Week 2017-06-20	97.27	2.73	0.00	0.00	0.00	0.00
3 Months Ago 2017-03-28	66.95	33.05	14.76	2.29	0.00	0.00
Start of Calendar Year 2016-12-27	29.58	70.42	43.73	14.56	3.11	0.00
Start of Water Year 2016-09-27	21.72	78.28	40.32	19.59	6.68	0.00
One Year Ago 2016-06-28	34.90	65.10	12.43	0.00	0.00	0.00



0.5 MONTH LEAD VALID JUL 2017 MADE 15 JUN 2017

Probability of Below

MEANS NORMAL MEANS BELOW

Probability of Above

Probability of Near-Normal

Contact Information

- sgh58@cornell.edu or nrcc@cornell.edu
- 607-255-1751

Upcoming Webinars

- Thursday, July 27 at 9:30 am
 - Climate modeling and downscaling
- Tuesday, August 29 at 9:30 am
 - Hurricane outlook and season update
- Thursday, September 28 at 9:30 am
 - TBD

www.nrcc.cornell.edu