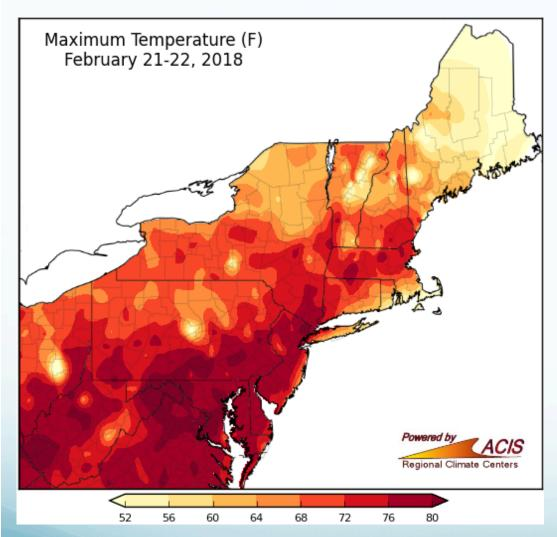
## February Conditions

By: Samantha Borisoff, Climatologist



#### Record High Temperatures

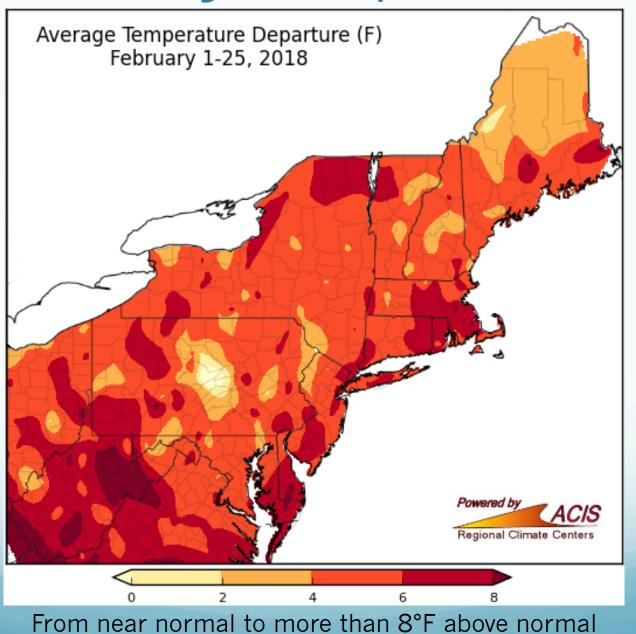


| Location       | Feb 20, 2018<br>Max Temp (°F) | Previous Record Max<br>Temp for Feb (°F) |
|----------------|-------------------------------|--|
| Charleston, WV | 81                            | 80 on 2/24/2017                          |
| Huntington, WV | 81                            | 80 on 2/24/2017                          |
| Pittsburgh, PA | 78                            | 77 on 2/8/1900                           |
| Elkins, WV     | 77                            | 77 on 2/24/2017                          |
| Beckley, WV    | 76                            | 75 on 2/17/1927                          |

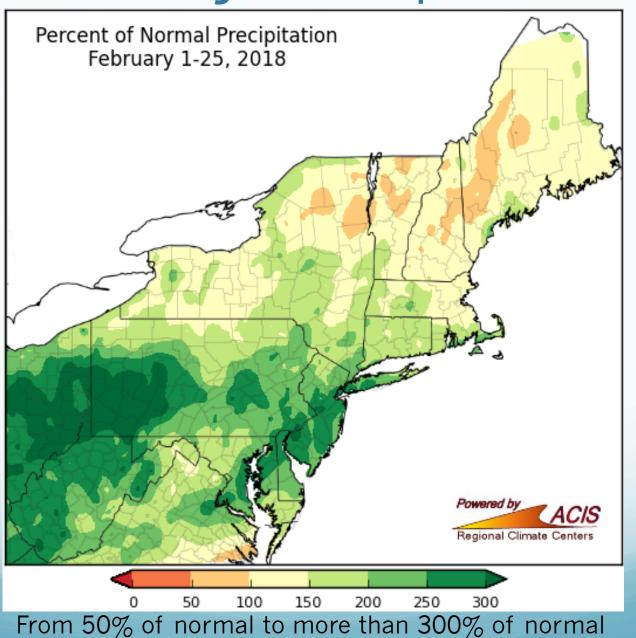
|                       | Feb 21, 2018  | Previous Record Max |
|-----------------------|---------------|---------------------|
| Location              | Max Temp (°F) | Temp for Feb (°F)   |
| Allentown, PA         | 81            | 77 on 2/24/2017     |
| Dulles Airport, VA    | 80            | 79 on 2/25/2000     |
| Newark, NJ            | 80            | 76 on 2/15/1949     |
| Harrisburg, PA        | 79            | 78 on 2/27/1997     |
| LaGuardia Airport, NY | 79            | 74 on 2/15/1949     |
| Central Park, NY      | 78            | 75 on 2/24/1985     |
| Wilmington, DE        | 78            | 78 on 2/24/1985     |
| Hartford, CT          | 77            | 73 on 2/24/1985     |
| Atlantic City, NJ     | 76            | 75 on 2/24/1985     |
| Scranton, PA          | 76            | 76 on 2/24/2017     |
| Syracuse, NY          | 75            | 71 on 2/24/2017     |
| Concord, NH           | 74            | 69 on 2/24/2017     |
| Worcester, MA         | 71            | 69 on 2/24/2017     |
| Portland, ME          | 68            | 64 on 2/26/1957     |
| Bridgeport, CT        | 67            | 67 on 2/27/1997     |

Locations that set or tied their warmest February temperature on record

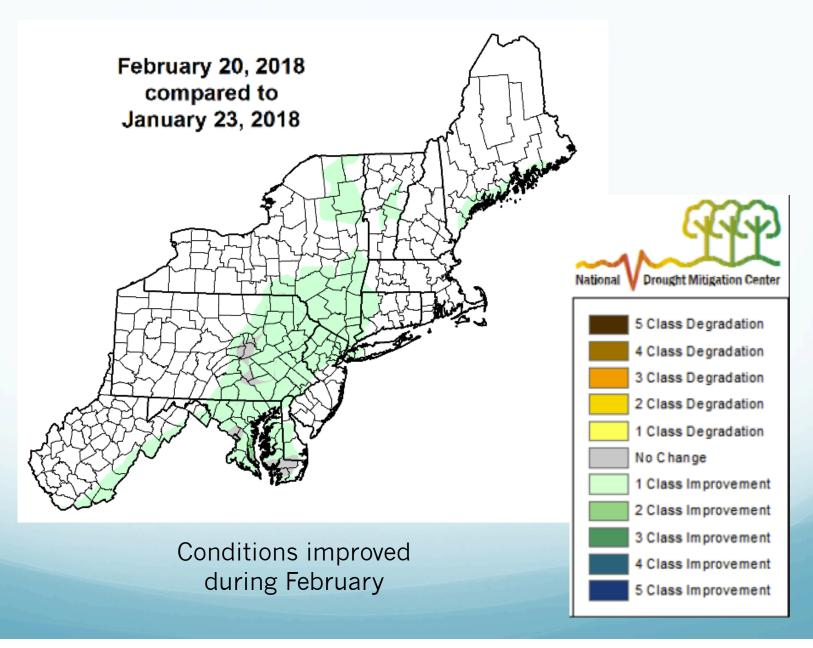
#### February Temperatures



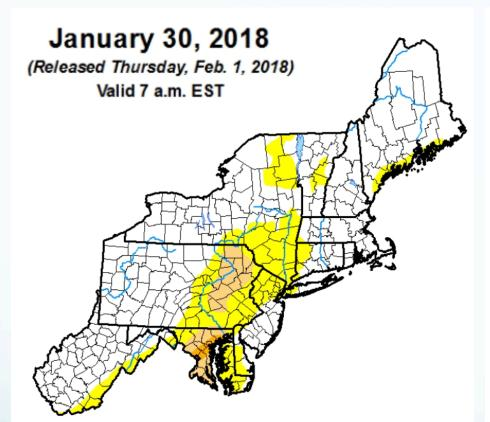
#### February Precipitation

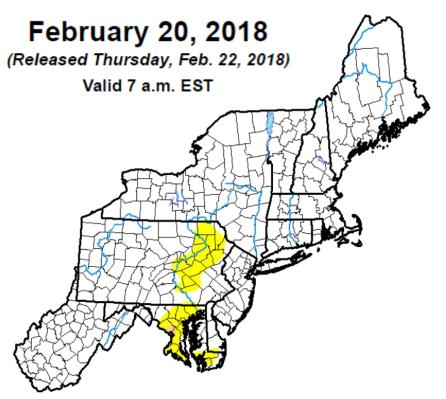


### Drought Improvement



#### Drought Monitor





21% abnormally dry 5% moderately drought



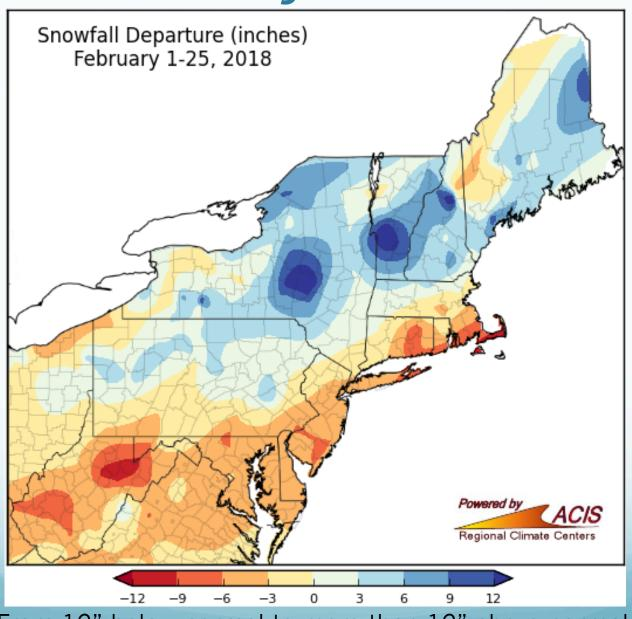
D0 Abnormally Dry

D1 Moderate Drought

D2 Severe Drought

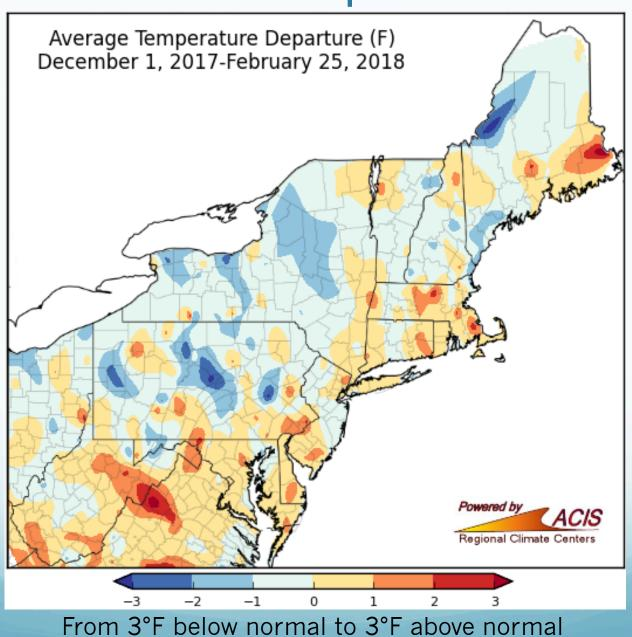
6% abnormally dry Less than 1% moderate drought

#### February Snowfall

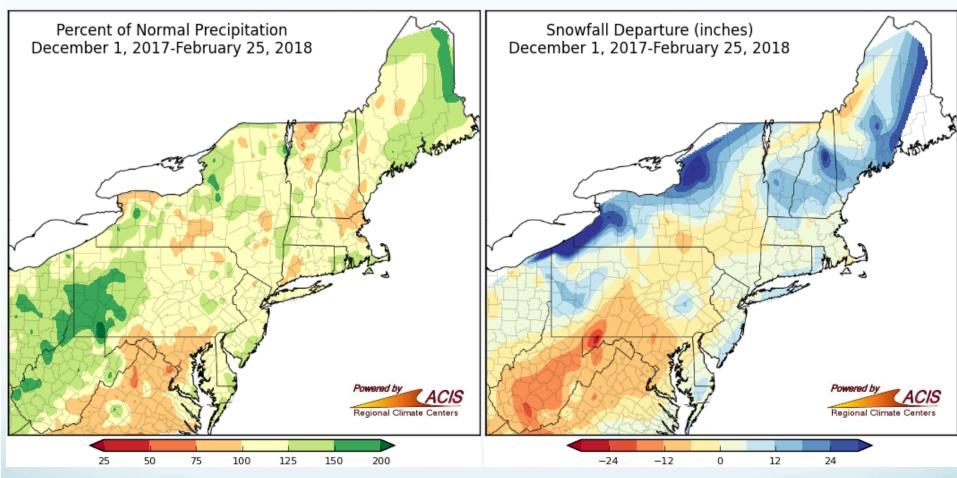


From 12" below normal to more than 12" above normal

## Winter Temperatures

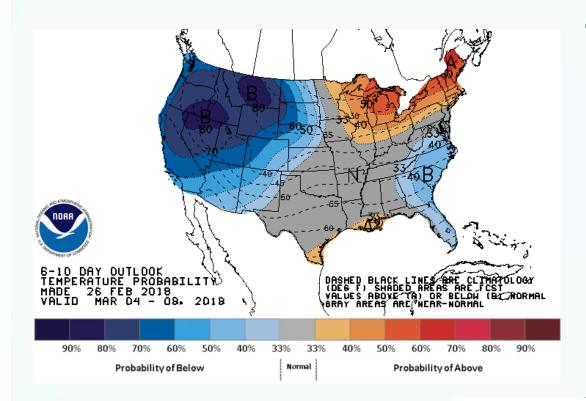


#### Winter Precip and Snowfall



From 75% of normal to 200% of normal

From 24" below normal to more than 30" above normal

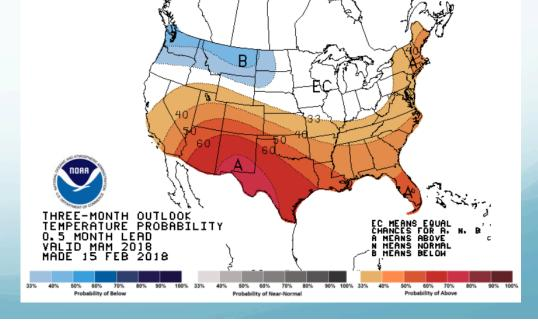


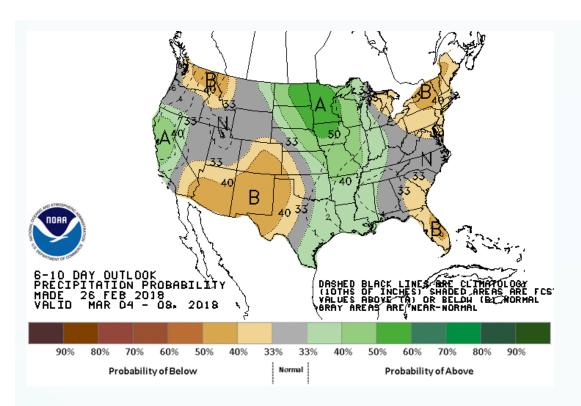
## Temperature Outlooks

March 4-8
Increased chances of abovenormal temperatures for New England, New York, and northern Pennsylvania (left)

#### March-May:

Increased chance of abovenormal temperatures for New England, much of New York, and the eastern part of the region (right)



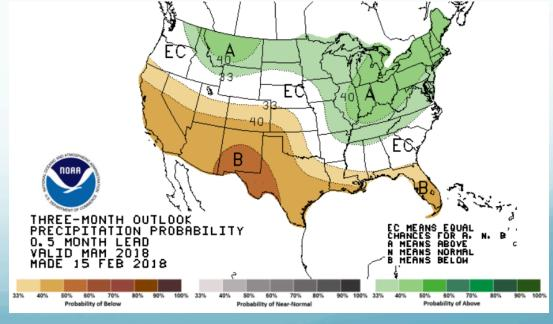


# Precipitation Outlooks

#### March 4-8:

Increased chance of belownormal precipitation for most of the Northeast (left)

#### March-May: Increased chance of abovenormal precipitation for the entire Northeast (right)



#### **Contact Information**

- nrcc@cornell.edu
- 607-255-1751

## **Upcoming Webinars**

- Thursday, March 29 at 9:30 am
  - Spring flood outlook w/ speakers from the Northeast and Mid-Atlantic River Forecast Centers

www.nrcc.cornell.edu